

Wall Mounted Lavatory Fixture Model SS-3003

Code Number

3873003

Description

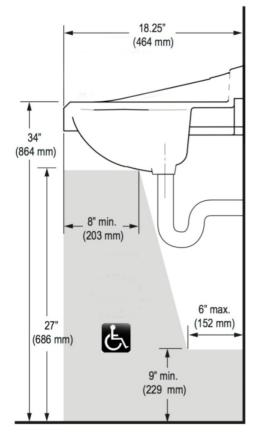
Vitreous china wall mounted lavatory with backsplash

- Fixture Specification
- White Vitreous china •
- Front Overflow
- 4" (102mm) centerset
- Mounting bracket Included
- 20 3/4" x 18 1/4" (527 mm x 464 mm) .
- Carrier Not Included
- 4" integral backsplash .

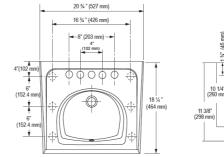
Product Specification

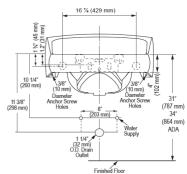
Sink shall be made of vitreous china. Sink shall be wall mounted. Sink shall have a front overflow. Sink shall be a 4" centerset. Sink shall be Sloan Model SS-3003.

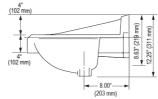
► ROUGH-IN

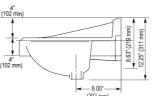












Notes

- All information contained in this document subject to change without written notice
- NOTE: All vitreous china dimensions shown in these drawings are nominal and not to scale. Dimensions can vary within the tolerances established in the governing ASME A112.19/CSA B45.1 standard. It is important to consider this when planning rough-in and plumbing layouts.

Compliance & Certifications





This space for Architect/Engineer Approval